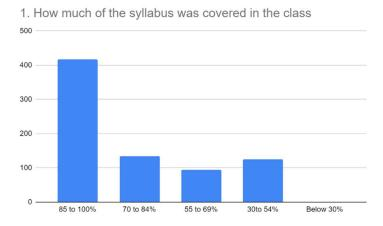
## Student Satisfaction Survey AY 2021-2022

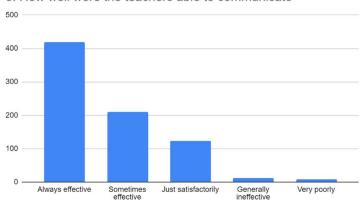
### Q.No:1 How much of the syllabus was covered in the class? A) 85 to 100% B) 70 to 84% C) 55 to 69% D) 30 to 54% E) Below 30%



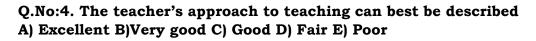
### Q.No:2. How well did the teachers prepare for the classes? A) Thoroughly B) Satisfactorily C) Poorly D) Indifferently E) Won't teach at all



### Q.No:3. How well were the teachers able to communicate? A) Always effective B) Sometimes effective C) Just satisfactorily D) Generally ineffective E) Very poor communication

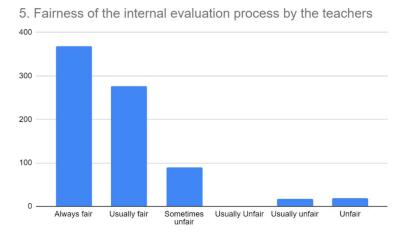


3. How well were the teachers able to communicate

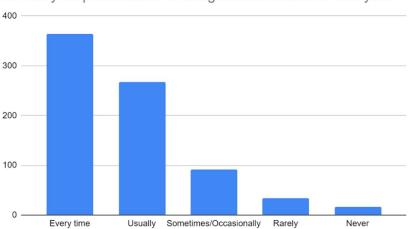




### Q.No:5. Fairness of the internal evaluation process by the teachers. A) Always fair B)Usually fair C) Sometimes unfair D) Usually unfair E) Unfair

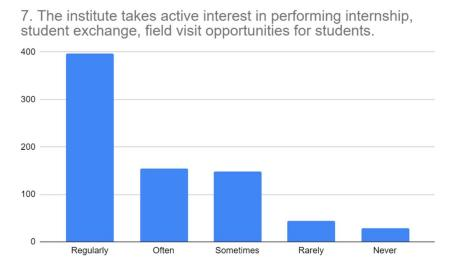


### Q.No:6. Was your performance in assignments discussed with you? A) Every time B) Usually C) Occasionally/Sometimes D) Rarely E) Never

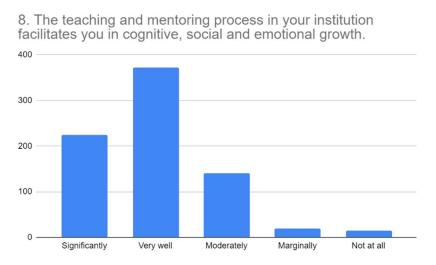


6. Was your performance in assignments discussed with you?

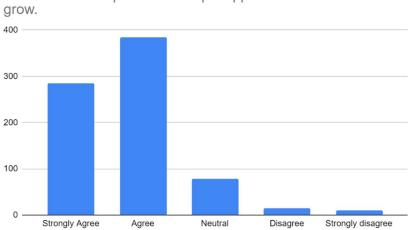
## Q.No:7. The institute takes active interest in promoting internship, student exchange, field visit opportunities for students. A) Regularly B) Often C) Sometimes D) Rarely E) Never



### Q.No:8. The teaching and mentoring process in your institution facilitates you in cognitive, social and emotional growth. A) Significantly B) Very well C) Moderately D) Marginally E) Not at all

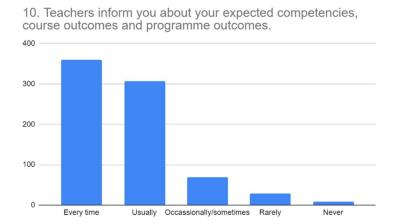


Q.No:9. The institution provides multiple opportunities to learn and grow. A) Strongly agree B) Agree C) Neutral D) Disagree E) Strongly disagree

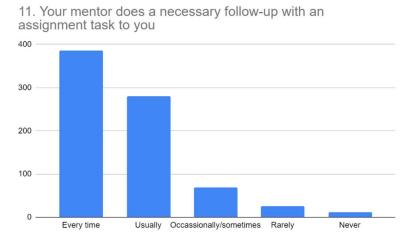


## 9. The institution provides multiple opportunities to learn and

### Q.No:10. Teachers inform you about your expected competencies, course outcomes and programme outcomes. A) Every time B) Usually C) Occasionally/Sometimes D) Rarely E) Never

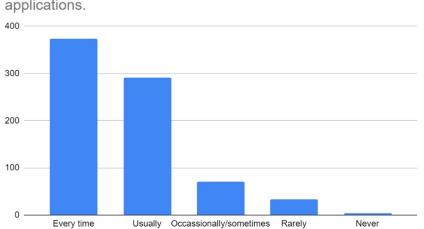


### Q.No:11. Your mentor does a necessary follow-up with an assigned task to you. A) Every time B) Usually C) Occasionally/Sometimes D) Rarely E) I don't have a mentor

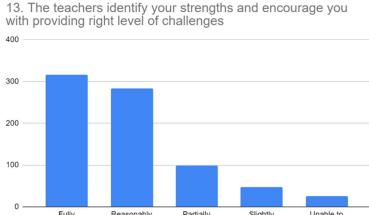


Q.No:12. The teachers illustrate the concepts through examples and applications.

A) Every time B) Usually C) Occasionally/Sometimes D) Rarely E) Never



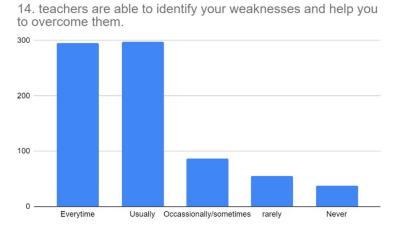
### Q.No:13. The teachers identify your strengths and encourage you with providing right level of challenges. A) Fully B) Reasonably C) Partially D) Slightly E) Unable to



# 0 Fully Reasonably Partially Slightly Unable to

# Q.No:14. Teachers are able to identify your weaknesses and help you to overcome them.

A) Every time B) Usually C) Occasionally/Sometimes D) Rarely E) Never

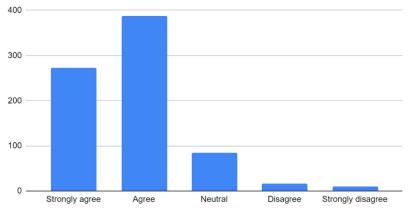


Q.No:15. The institution makes effort to engage students in the monitoring, review and continuous quality improvement of the teaching learning process.

12. The teachers illustrate the concepts through examples and applications.

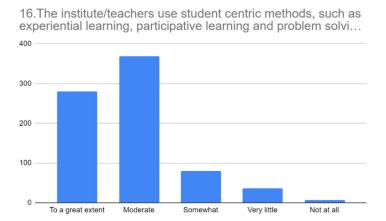
### A) Strongly agree B) Agree C) Neutral D) Disagree E) Strongly disagree



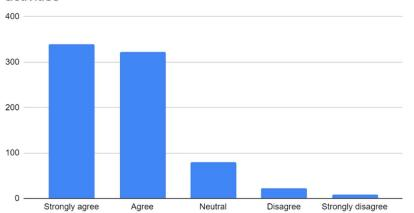


Q.No:16. The institute/ teachers use student centric methods, such as experiential learning, participative learning and problem solving methodologies for enhancing learning experiences.

### A) To a great extent B)Moderate C) Somewhat D) Very little E) Not at all



### Q.No:17. Teachers encourage you to participate in extracurricular activities. A) Strongly agree B) Agree C) Neutral D) Disagree E) Strongly disagree

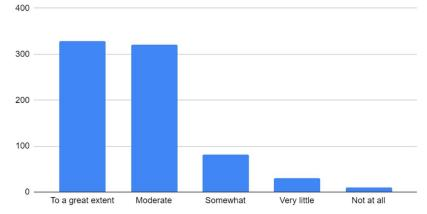


Q.No:18. Efforts are made by the institute/ teachers to inculcate soft skills, life skills and employability Skills to make you ready for the world of work.

## 17. Teachers encourage you to participate in extra curricular activities

#### A) To a great extent B) Moderate C) Somewhat D) Very little E) Not at all

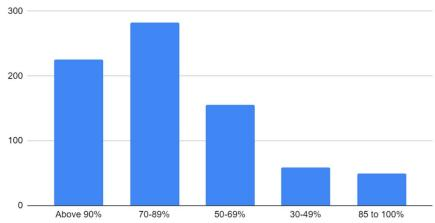
18. Efforts are made by the institute/ teachers to inculcate soft skills, life skills and employability skills to make you ready for...



# Q.No:19. What percentage of teachers use ICT tools such as LCD projector, Multimedia, etc. while teaching.

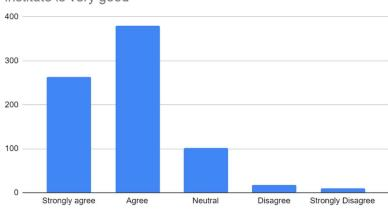
### A) Above 90% B) 70- 89% C) 50- 69% D) 30- 49% E) Below 29%

19. What percentage of teachers use ICT tools such as LCD projector, Multimedia, etc. while teaching



# Q.No:20. The overall quality of teaching-learning process in your institute is very good.

### A)Strongly agree B) Agree C) Neutral D) Disagree E) Strongly disagree



20. The overall quality of teaching - learning process in your institute is very good